

Row, Row, Row Your Boat



Row, row, row your boat, gently down the stream, Merrily, merrily, merrily, merrily, life is but a dream!

Rock, rock, rock your boat, gently down the stream, If you see a crocodile, don't forget to scream!

Row, row, row your boat, gently to the shore, If you see a lion there, don't forget to roar!



Craft

You will find the printable Craft and instructions on page 3. If you don't have a printer, come to the Ask Me Desk and we will print a copy of the Craft for you.

Rolling Meadows Library • Youth Services


3110 Martin Lane • Rolling Meadows, IL 60008 • 847-259-6050 × 140 • www.rmlib.org




Row, Row, Row Your Boat by: Rolling Meadows Library_Rhyme Time Tuesdays <u>https://youtu.be/YonzAjDMSUw</u>

Row Row Row Your Boat | Super Simple Songs


Books to Read




Row, Row, Row Your Boat by Jane Cabrera




Go, Go, Pirate Boat by Katrina Charman



How It Feels To Be a Boat by James Kwan




Little Boat by Thomas Docherty



Little Bear's Little Boat by Eve Bunting





Toy Boat by Randall de Sève


Rolling Meadows Library • Youth Services

3110 Martin Lane • Rolling Meadows, IL 60008 • 847-259-6050 ×140 • www.rmlib.org




You will need: Scissors Paper plate Straw Tape Markers or Crayons









Instructions:

- 1. Print out page 3.
- 2. Color a paper plate. You Can make the whole plate your boat, or you Can Choose to use the outer rim as the water.

hyme Time

- 3. Fold the paper plate in half.
- 4. Color and Cut the triangular sail.
- 5. Tape your triangular sail to a straw, then tape the straw to the paper plate.
- 6. If you want, color and cut the f ish.
- 7. Glue or tape the fish to the paper plate.

Rolling Meadows Library • Youth Services 3110 Martin Lane • Rolling Meadows, IL 60008 • 847-259-6050 × 140 • www.rmlib.org



Draw a line to connect the boat with the matching shadow.

